SENTRY 360

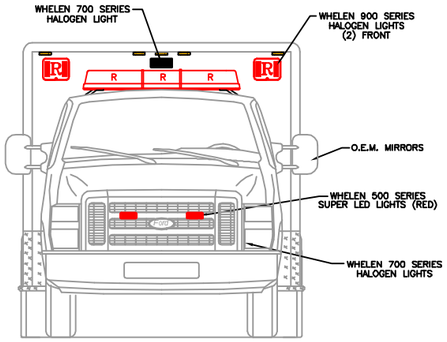

FRONT VIEW

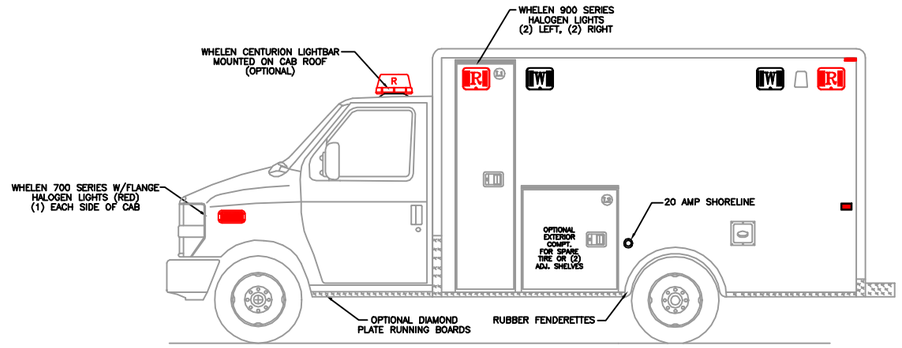

STREETSIDE VIEW

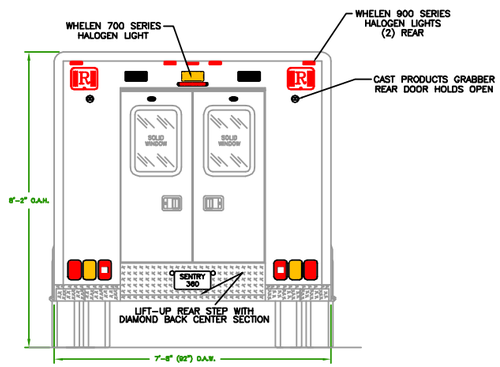

REAR VIEW

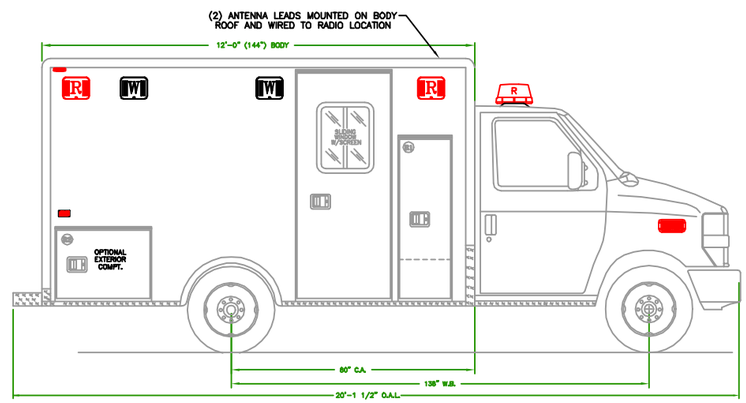

CURBSIDE VIEW

COMPARTMENT DESCRIPTIONS				
	WIDTH	HEIGHT	DEPTH	PURPOSE
L1	19	74	18	OXYGEN STORAGE
L2	32 1/4	32 1/4	14	OPTIONAL EXTERIOR COMPARTMENT
R1	16	52	18	EXTERIOR STORAGE
R2	31	22	14	OPTIONAL EXTERIOR COMPARTMENT
	29	71	SIDE ENTRANCE DOOR	
	46 1/4	54 5/8	REAR ENTRANCE DOORS	
DIMENSIONS APPROXIMATE				

INTERIOR DIMENSIONS

HEIGHT 66"
LENGTH 134 1/4"
WIDTH 84"

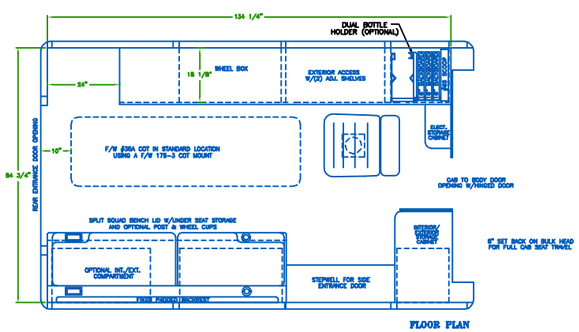

FLOOR PLAN

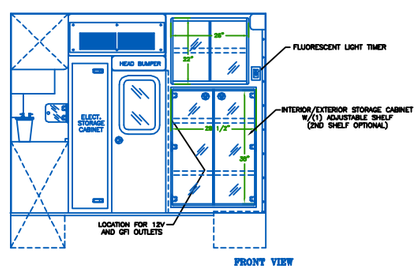

FRONT VIEW

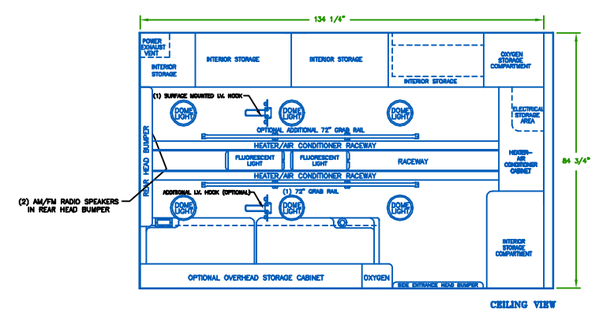

CEILING VIEW

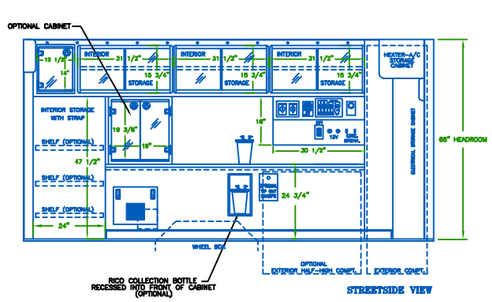

STREETSIDE VIEW

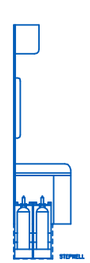

SECTION "A-A"
SIDE VIEW

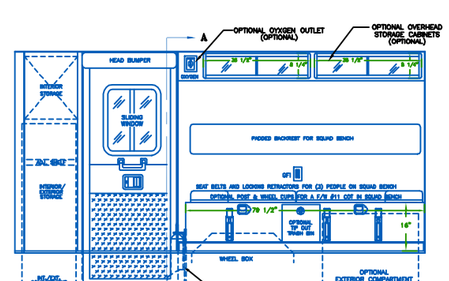

CURBSIDE VIEW

NOTES:

1.) DRAWINGS ARE FOR REPRESENTATIONAL PURPOSES ONLY.
2.) ALL DIMENSIONS SHOWN ARE APPROXIMATE.
3.) EXTERIOR COMPARTMENT DIMENSIONS REFLECT WALL TO WALL MEASUREMENTS. PASS THROUGH OPENINGS WILL BE SMALLER.
4.) INTERIOR CABINET DIMENSIONS REFLECT THE CABINET OPENING. PASS THROUGH OPENINGS WILL BE SMALLER.
5.) DIMENSIONS FOR OVERALL HEIGHT AND OVERALL LENGTH ARE APPROXIMATE UNTIL THE CHASSIS IS BUILT AND RECEIVED AT OUR FACTORY.

"NOTICE"
This drawing and data thereon shall not be duplicated, used or disclosed to others for procurement or manufacturing purposes, except as otherwise authorized by contract, without written permission of P.L. CUSTOM BODY & EQUIPMENT CO., INC. We reserve the right to make changes at any time, without notice, in materials, equipment & specifications. Written specifications take precedence over drawings which are for clarity only. All reproductions shall bear this notice.

DWG REV.	QW REV	DATE	
TITLE	SENTRY 360		
CUSTOMER	SENTRY AMBULANCE		
VEHICLE TYPE	E-350 SF GA. 137" WB. 8'0L. 8'0L. 8'0W.		
DO NOT SCALE DRAWING			
DRAWN	DIANA RITTER	DATE	3/2008
SCALE	3/4" = 1'-0"	SHEET	1 OF 1
DWG	0001	INVOI	A0000

PDF created with pdfFactory trial version www.pdffactory.com